CL Challenger Lifts



15000-3S series



Challenger's new 15,000 lb. capacity heavy-duty cargo vehicle 2-post lift comes standard with 3-stage front and 3-stage rear arms. This new heavy-duty 2-post lift safely and properly reaches and accommodates any cargo van or transportation van/bus with step sides or lower profile ground effects.

Lift model 15000-3S and 15002-3S comes complete with all necessary adapters to lift vehicles and has optional adapters specific for certain cargo carrying vans. The standard pad adapters are 16% lower on our 15000-3S series than that of our traditional 15,000 lb. capacity 2-post.

Features & Benefits:

NEW

3-stage front and 3-stage rear arms gives extended reach and retraction making it easier to lift a wider variety of cargo carrying vans.

Lower profile

Standard pad adapter is 16% lower than the standard 15,000 lb capacity 2-post lift to accommodate lower profile cargo vans.

Ease of operation

Single point air actuated lock release allows technician to disengage locks in both columns simultaneously.

 Stronger and more durable designed Oversized steel pulley reduces stress on equalization system and provides increased durability.

Greater load spread

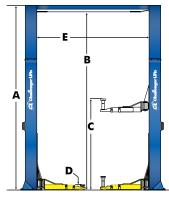
60" lifting carriage helps to provide a more equal spread of weight which can prevent premature column wear.

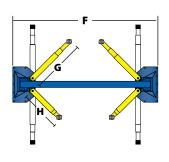
Safety engineered

Padded overhead shut off system prevents vehicle damage should a vehicle come in contact with he overhead shutoff bar.

Model Number	15000-35	1500 <i>2</i> –3\$
Lifting Capacity	15,000 lb. (6804kg)	
A Column Height	174" (4420mm)	198" (5029mm)
B Floor to Overhead Switch	167" (4242mm)	191" (4851mm)
C Rise Height ¹	82 ¹ /4" (2089mm)	
D Screw Pad Height	5 ¹ /4" - 13 ¹ /4" (133 - 337 mm)	
E Inside of Columns	120" (3048mm)	
F Overall Width	154 ³ /4 " (3931mm)	
G Arm Extension	75" (1905mm)	
H Arm Retraction	36 ⁵ /8 " (930 mm)	
Drive Thru Clearance	106 ³ /4 " (2711 mm)	
Ceiling Height Required	175" (4445 mm)	199" (5055mm)
Speed of Rise	80 Seconds	
Air Supply Required	85 - 115 psi	
Motor	2HP	
Voltage (1 Phase)	208v - 230v	

¹ Rise height is measured with high extension.

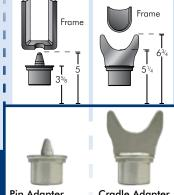




Optional Accessories



Part#: B10264 Air and Electric workstation Increase productivity with air supply and electric outlets on the

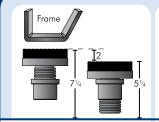


Pin Adapter

Cradle Adapter Frame rests snug in concave adapter

Part #10333 comes standard with 2 pin adapters and 2 cradle adapters

Standard*





telescoping screw pad





3-stage front and 3-stage rear arms



Truck Adapter REQUIRED when lifting vehicles with frame construction

The Automotive Lift Institute (ALI) certifies the 15000-3S and

15002-3S described herein complies with the applicable provisions of the American National Standards ANSI/ÂLI ALCTV 2006

Stack Adapter Kit Includes four 3" Extensions, two 6" Extensions & two Organizer Racks

dard Adapters are not compatable with lift model #15000 (15,000 lb capacity) 2-post lift with 2-stage arm

For more information, contact your Authorized Challenger Lifts Distributor:





CHALLENGER LIFTS. INC. 200 Cabel Street Louisville, Kentucky 40206

and is Third Party Validated by the ETL Testing Laboratory. Phone Toll-Free: 800-648-5438

502-625-0700 Fax: 502-625-0711 E-mail: sales@challengerlifts.com

Challenger Lifts. Inc. reserves the right to make changes to specifications without notice and without making changes retroactive. Unloading, installation and oil not included.

